

# Climate storylines as a way of bridging the gap between information and decision-making in hydrological risk

Article

**Published Version** 

Creative Commons: Attribution 4.0 (CC-BY)

Open Access

Caviedes-Voullième, D. and Shepherd, T. G. ORCID: https://orcid.org/0000-0002-6631-9968 (2023) Climate storylines as a way of bridging the gap between information and decision-making in hydrological risk. PLOS Climate, 2 (8). e0000270. ISSN 2767-3200 doi:

https://doi.org/10.1371/journal.pclm.0000270 Available at https://centaur.reading.ac.uk/112967/

It is advisable to refer to the publisher's version if you intend to cite from the work. See <u>Guidance on citing</u>.

To link to this article DOI: http://dx.doi.org/10.1371/journal.pclm.0000270

Publisher: Public Library of Science

All outputs in CentAUR are protected by Intellectual Property Rights law, including copyright law. Copyright and IPR is retained by the creators or other copyright holders. Terms and conditions for use of this material are defined in the <a href="End User Agreement">End User Agreement</a>.

www.reading.ac.uk/centaur



### **CentAUR**

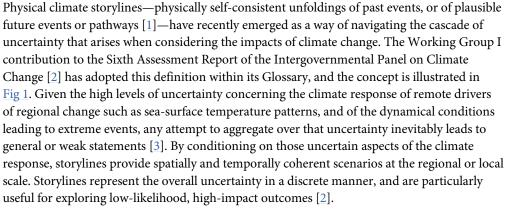
Central Archive at the University of Reading Reading's research outputs online

**OPINION** 

## Climate storylines as a way of bridging the gap between information and decision-making in hydrological risk

Daniel Caviedes-Voullième 1,2, Theodore G. Shepherd 3,4 \*

- 1 Simulation and Data Lab Terrestrial Systems, Jülich Supercomputing Centre, Forschungszentrum Jülich, Jülich, Germany, 2 Institute of Bio- and Geosciences: Agrosphere (IBG-3), Forschungszentrum Jülich, Jülich, Germany, 3 High Performance Computing in Applied Science and Engineering, Jülich Supercomputing Centre, Forschungszentrum Jülich, Jülich, Germany, 4 Department of Meteorology, University of Reading, Reading, United Kingdom
- \* t.shepherd@fz-juelich.de



The acid test of any science is generally understood to be successful prediction. For hydrological risk, however, the combination of deep uncertainty in the climate response at the local scale together with the non-stationarity of a changing climate challenges the kind of objective probabilistic quantification that underpins any notion of predictability [4]. But science also rests on explanation, namely the attribution of an effect (whether observed or imagined) to a set of meaningful causal factors [5]. This is quite different from prediction, but relates directly to decision-making, where the key concern is not uncertainty but rather the strength of evidence behind various competing explanations [4]—often including worst-case scenarios—and the causality of those explanations is required to inform appropriate action. Due to its deterministic representation of physical processes, physical modelling can provide explanations together with deterministic, conditional quantification in the form of storylines.

Physical modelling has long been the cornerstone of explanation in physical climate science, but as mentioned earlier, major systematic uncertainties remain. With the rapid growth in the use of Artificial Intelligence/Machine Learning (AI/ML) tools across all areas of science, there is a move away from physical modelling towards data-driven methods to assess climate risk [6]. At the same time, many climate scientists are pushing for km-scale physical modelling to overcome the systematic model errors associated with the representation of atmospheric convection [7]. Although AI/ML has definite value in detecting patterns of change, it is inherently based on statistical prediction of those patterns, rather than physically-based explanation.





**Citation:** Caviedes-Voullième D, Shepherd TG (2023) Climate storylines as a way of bridging the gap between information and decision-making in hydrological risk. PLOS Clim 2(8): e0000270. https://doi.org/10.1371/journal.pclm.0000270

**Editor:** Jamie Males, PLOS Climate, UNITED KINGDOM

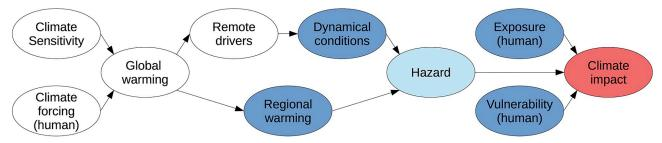
Published: August 15, 2023

Copyright: © 2023 Caviedes-Voullième, Shepherd. This is an open access article distributed under the terms of the Creative Commons Attribution License, which permits unrestricted use, distribution, and reproduction in any medium, provided the original author and source are credited.

**Funding:** The authors received no specific funding for this work.

**Competing interests:** The authors have declared that no competing interests exist.

#### (a) Event storyline



#### (b) Dynamical storyline

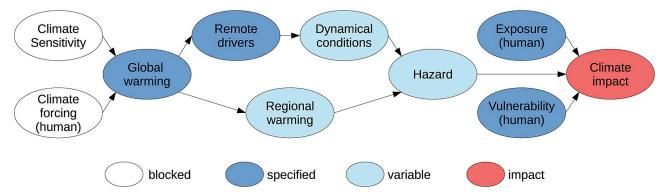


Fig 1. Schematic of two types of physical climate storylines with a particular climate impact of concern (red). The storylines are defined by specified elements (dark blue). Variable elements (light blue) are simulated conditional on the specified elements. The white elements are 'blocked' since their state does not need to be known to determine the light blue elements. Other types of storylines could be defined by specifying other elements (e.g. storylines of different climate sensitivities or different representative concentration pathways). (a) Event storyline, where the particular dynamical conditions during the event as well as the regional warming are specified and control the hazard arising from the event. (b) Dynamical storyline, where the global warming level and remote drivers are specified and control the long-term changes in atmospheric dynamics and regional warming. In both storylines, the impact is also conditioned on specified exposure and vulnerability. From Box 10.2 of [2], adapted from [3].

https://doi.org/10.1371/journal.pclm.0000270.g001

And while km-scale physical modelling would be transformative, systematic uncertainties will surely remain and the simulated sample sizes will inevitably be small. Storylines could be useful in serving as a bridge between these two divergent approaches, combining the strengths of each.

In hydrological science, the classical modelling approach has been based on highly parameterised models, often conceptual and process-based, but not really physical. Historically, hydrological modelling has been concerned with quantitatively reproducing observable signatures (e.g. hydrographs) in order to support the predictive power of the models [8]. This however does not guarantee their explanatory power, fundamental for their reliability and robustness in a changing environment. Moreover, the entire approach does not allow a finegrain process interrogation of the dynamics. Physical models are now becoming more widely used, thanks to the evolution of computing capacity and remotely sensed spatial information [9]. These models provide explicitly resolved spatio-temporal information and causal explanations. AI/ML tools have become prominent in hydrology too, e.g. to mine information to a new level out of hydrological observations [10]. As with physical climate science, storylines can be used to bridge between these different sources of information.

Storylines can also be used to bridge between climate science and hydrological science for understanding hydrological risk. IPCC Working Group I is now heavily using the concept of Climatic Impact-Drivers, which are predictors of hydrological extremes such as floods [2].

While these provide a useful first guess, storylines could be used to provide explainable and hence actionable information from deterministic physically-based hydrological models, driven with meaningful hydrometeorological events selected from counterfactual analysis, possibly based on patterns identified via conceptual and data-based models. We argue that storylines can provide a framework to adapt and prepare for extreme hydrological events, by supporting the understanding of risk causality (explanatory power) including local conditions, and contextualising (into actionable information) the plausible risks triggered by extreme events not well captured by probabilistic representations [11]. Moreover, storylines incorporating physically-based simulation can enrich the local impact assessment of rare extreme events by assimilating events which have occurred elsewhere, but for which the conditions are plausible in the place of interest due to changing climate [12].

To make scientific information useful for decision-making means crossing the science-policy boundary. Cash et al. [13] suggested three requirements for this: salience, credibility, and legitimacy of the information. They also emphasized that the difficulty primarily lies in the fact that the actors on different sides of the boundary perceive and value these three attributes quite differently. By providing conditional causal explanations of observed or imagined events at a fine-grained scale, which can be directly connected to observations and impacts and can be used to construct counter-factual events representing policy options, hydrological storylines grounded in physically-based modelling have the potential to provide a 'boundary object' that meets these requirements for both scientists and policy-makers [14]. In so doing they help make climate information meaningful at the local scale [15].

#### **Author Contributions**

Conceptualization: Daniel Caviedes-Voullième, Theodore G. Shepherd.

Writing – original draft: Daniel Caviedes-Voullième, Theodore G. Shepherd.

#### References

- Shepherd TG, Boyd E, Calel RA, Chapman SC, Dessai S, Dima-West IM, et al. Storylines: an alternative approach to representing uncertainty in physical aspects of climate change. Climatic Change. 2018; 151:555–71. https://doi.org/10.1007/s10584-018-2317-9 PMID: 30880852
- IPCC (Intergovernmental Panel on Climate Change). Climate Change 2021: The Physical Science
  Basis. Contribution of Working Group I to the Sixth Assessment Report of the Inter-governmental Panel
  on Climate Change. Cambridge, UK and New York, NY, USA: 2021.
- Shepherd TG. Storyline approach to the construction of regional climate change information. Proceedings of the Royal Society A: Mathematical, Physical and Engineering Sciences. 2019; 475:20190013.
- Beven K. Facets of uncertainty: epistemic uncertainty, non-stationarity, likelihood, hypothesis testing, and communication. Hydrological Sciences Journal. 2016; 61:1652–65.
- Halpern JY, Pearl J. Causes and explanations: a structural-model approach. Part II: Explanations. The British Journal for the Philosophy of Science. 2005; 56:889–911.
- Reichstein M, Camps-Valls G, Stevens B, Jung M, Denzler J, Carvalhais N, et al. Deep learning and process understanding for data-driven Earth system science. Nature. 2019; 566:195–204. https://doi. org/10.1038/s41586-019-0912-1 PMID: 30760912
- Slingo J, Bates P, Bauer P, Belcher S, Palmer T, Stephens G, et al. Ambitious partnership needed for reliable climate prediction. Nature Climate Change. 2022; 12:499–503.
- Sivapalan M. From engineering hydrology to Earth system science: milestones in the transformation of hydrologic science. Hydrology and Earth System Sciences. 2018; 22:1665–93.
- Clark MP, Bierkens MFP, Samaniego L, Woods RA, Uijlenhoet R, Bennett KE, et al. The evolution of process-based hydrologic models: historical challenges and the collective quest for physical realism. Hydrology and Earth System Sciences. 2017; 21:3427–40. https://doi.org/10.5194/hess-21-3427-2017 PMID: 32747855

- Nearing GS, Kratzert F, Keefe Sampson A, Pelissier CS, Klotz D, Frame JM, et al. What role does hydrological science play in the age of machine learning? Water Resources Research. 2021; 57: e2020WR028091.
- Blöschl G, Bierkens MFP, Chambel A, Cudennec C, Destouni G, Fiori A, et al. Twenty-three unsolved problems in hydrology (UPH)—a community perspective. Hydrological Sciences Journal. 2019; 64:1141–58.
- 12. Ludwig P, Ehmele F, Franca MJ, Mohr S, Caldas-Alvarez A, Daniell JE, et al. A multi-disciplinary analysis of the exceptional flood event of July 2021 in central Europe—Part 2: Historical context and relation to climate change. Natural Hazards and Earth System Sciences. 2023; 23:1287–1311.
- Cash D, Clark WC, Alcock F, Dickson NM, Eckley N, Jäger J. Salience, credibility, legitimacy and boundaries: Linking research, assessment and decision making (November 2002). Available at SSRN: http://dx.doi.org/10.2139/ssrn.372280.
- 14. Shepherd TG, Lloyd EA. Meaningful climate science. Climatic Change. 2021; 169:17.
- Rodrigues RR, Shepherd TG. Small is Beautiful: Climate-change science as if people mattered. PNAS Nexus. 2022; 1:pgac009. https://doi.org/10.1093/pnasnexus/pgac009 PMID: 36712809